



Free Bird Guitar Tabs and Chords

Hi, hope you enjoyed the video, here are the tabs and chords you'll need to practice on your own. It's a good idea to get a hang of all the chords, before you start learning the song itself. If you haven't watched the video yet, you can do so here: http://www.theguitarlesson.com/premium-guitar-lessons/electric-guitar/free-bird-guitar-lesson-lynyrd-skynyrd

Enjoy and practice a lot!

Chords

These are the chords you will be arpeggiating in the rhythmic part of the song. If you want, you can just strum the chords as well:















Tabs


Rhythm 1



Rhythm 2




Rhythm 3






Rhythm 4



Rhythm 5




Rhythm 6







Solo 1



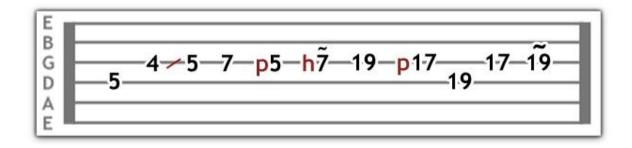
Solo 2



Solo 3

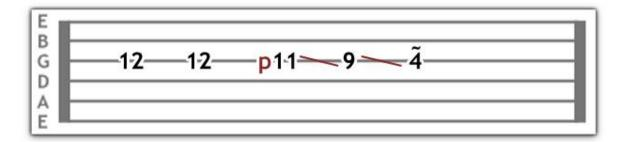


Solo 4






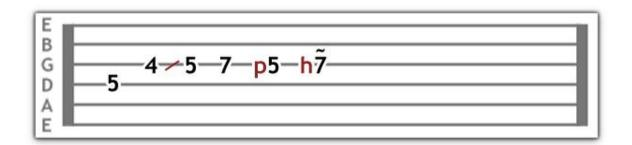
Solo 5



Solo 6



Solo 7



Have fun, practice a lot and I'll see you in the next lesson!

Tom Fontana

And remember:

- Check out the rest of our <u>guitar lessons</u> as well, all were designed to improve your guitar skills through playing popular songs.
- When you feel like learning a bit more theory, have a look at the <u>guitar theory</u> section of the site.
- Our partners regularly offer our members considerable savings on guitars and accessories, so remember to browse our <u>guitar store</u> if you need something.