

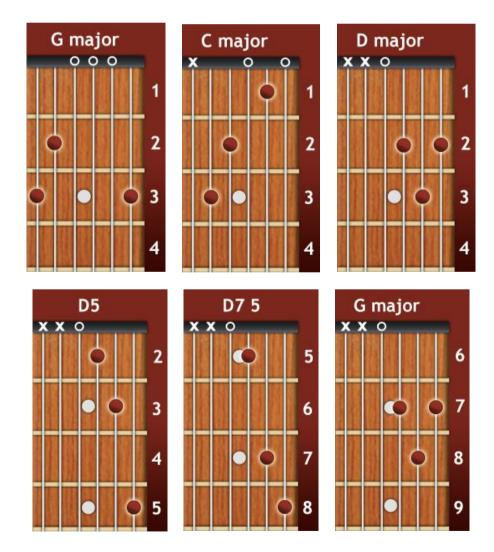
Silent Night Guitar Tabs and Chords

Hohoho, Merry Christmas © Hope you enjoyed the lesson, it's a wonderful song to learn and play to your loved ones on Christmas day, so make sure you practice it a lot, you don't have much time left till the 24th.

If you missed the video guitar lesson, make sure you watch it here: http://www.theguitarlesson.com/premium-guitar-lessons/acoustic-guitar/silent-night-guitar-lesson-christmas-carol

Chords

These are the chords you'll be using during Silent Night:





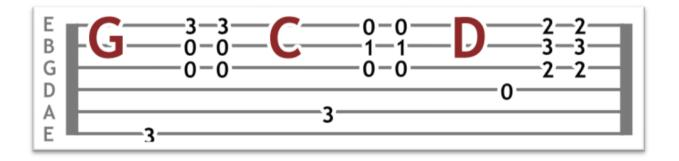
Chord Progression

Here is the chord progression for the entire song, you're each instance represent 1 measure of each chord.



Picking Pattern

This picking pattern is suitable for all ¾ time songs:




Tabs

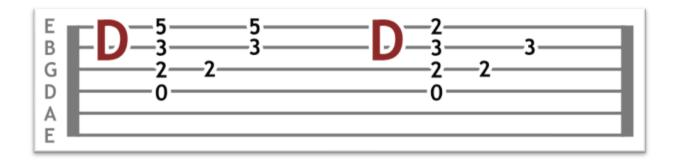
There are 24 measures to the song. Each line below represents 2 bars, so there should be 12 lines. But since a lot of the sections are the same, I'm not going to repeat the lines, rather give you their section number above each line respectively.



1, 2, 6, 8




3



4




5, 7





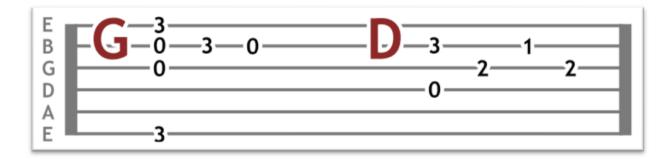
9




10



11



12





Have fun, practice a lot and I'll see you in the next lesson!

Tom Fontana

And remember:

- Check out the rest of our <u>beginner guitar lessons</u> as well, all of our <u>guitar lessons</u>
 <u>on songs</u> were designed to improve your guitar skills through playing popular songs.
- When you feel like learning a bit more theory, have a look at the <u>guitar theory</u> section of the site.
- Our partners regularly offer our members considerable savings on guitars and accessories, so remember to browse our guitar store if you need something.